

3 LUXURY FLOORING RANGES **DESIGNED** FOR THE TRADE **TO FIT**



0

Palio Clic

> Palio Core

 \bigcirc





LOW MAINTENANCE



ATERPROOF



COMPATIBLE WITH UNDERFLOOR HEATING Palio LooseLay





















CONTENTS

WHAT IS PALIO BY KARNDEAN?	4
RANGE OVERVIEW	5
OUR PRODUCTS	
PALIO CLIC PALIO CORE	
PALIO LOOSELAY	16
TECHNICAL INFORMATION PALIO CLIC PALIO CORE	
PALIO LOOSELAY	
INSTALLATION GUIDELINES PALIO CLIC PALIO CORE	
PALIO LOOSELAY	

WHAT IS PALIO BY KARNDEAN?

Palio by Karndean is luxury vinyl flooring available in three product ranges, Palio Clic, Palio Core and Palio LooseLay, offering quick and easy installation without the need for a specialist fitter.



QUICK AND EASY TO INSTALL Using LooseLay and our patented click-locking mechanisms.



HIGHLY REALISTIC DESIGNS Designed by Karndean's in-house product team to perfectly replicate real wood and stone.



DURABLE Won't warp or crack like real wood and stone Lifetime guarantee.



LOW MAINTENANCE Clean easily with a sweep and mop. No sanding, varnishing or staining.



WATERPROOF Won't swell, crack or warp when wet.



SOFT, WARM AND QUIET UNDERFOOT No cold tiles, no clicking shoes.



HYGIENIC Unlike carpets, our floors don't hold dust, dirt, pollen or other allergens.



UNDERFLOOR HEATING Compatible with underfloor heating up to 27°C.

What makes our floors different?

Palio by Karndean is luxury vinyl flooring. It's not like typical vinyl. It doesn't come in rolls or sheets, and it doesn't need to be glued down.

Instead, it comes in robust, pre-cut planks and tiles. Our highly realistic designs look just like the wood and stone materials they're inspired by.

But unlike a wood or stone floor Palio flooring is easy to install. All you need to do is simply click or lay it in place.



RANGE OVERVIEW



The Palio Clic range is quick and easy to install with a patented and familiar click-locking mechanism, and doesn't require adhesive.

PATENTED CLICK-LOCKING SYSTEM

NO NEED FOR ADHESIVE

Available in the same realistic wood and stone look designs as Palio Clic, Palio Core offers a rigid core LVT construction which provides more robustness on uneven subfloors and is our most acoustically friendly Palio product.





Palio Core

PATENTED CLICK-LOCKING SYSTEM

NO NEED FOR ADHESIVE

LAYS OVER MOST EXISTING HARD FLOORS

REDUCES IMPACT NOISE TRANSFER BY 19dB

REDUCES IMPACT NOISE TRANSFER BY 13dB





Realistic wood and stone look designs, available in a loose lay format with a friction grip backing. If a plank or tile gets damaged, you can easily replace it without taking the whole floor up.

CAN BE LAID IN ROOMS WITH 95% RELATIVE HUMIDITY



FRICTION GRIP BACKING









EASY TO REPLACE

NO EXPANSION GAP

Palio Clic PALIO CLIC

Palio Clic comes in a range of highly realistic wood and stone designs. It uses our patented click-locking system, so you can simply click the pre-cut planks and tiles into place. You won't even need adhesive.



PALIO CORE

Palio Core comes in the same range of designs as Palio Clic, but it combines our simple clicklocking system with a rigid core construction which provides more robustness on uneven floors. And with its acoustic foam backing, it can reduce noise transfer by 19dB.

Palio Clic and Palio Core comparison

Feature	Palio Clic	Palio Core
Patented click-locking system	\checkmark	\checkmark
No need for adhesive	\checkmark	\checkmark
Lays over most existing hard floors		\checkmark
Reduces impact noise transfer by 19dB		\checkmark



WOOD AT A GLANCE

1220mm x 179mm (48" x 7")



STONE AT A GLANCE

307mm x 600mm (12" x 23.6")



MURLO Palio Clic **CT4302**

Palio Core **RCT6302**



VOLTERRA Palio Clic **CT4301**

Palio Core **RCT6301**



PIENZA Palio Clic **CT4303**

Palio Core **RCT6303**



CETONA Palio Clic **CT4304**









SORANO Palio Clic **CP4508** | Palio Core **RCP6508** 1220mm x 179mm (48" x 7")



AREZZO Palio Clic **CP4503** | Palio Core **RCP6503** 1220mm x 179mm (48" x 7")



MONTIERI Palio Clic **CP4504** | Palio Core **RCP6504** 1220mm x 179mm (48" x 7")



BOLSENA Palio Clic **CP4507** | Palio Core **RCP6507** 1220mm x 179mm (48" x 7")







A

and a subscription of the subscription of the

F

-



CRESPINA Palio Clic **CP4505** | Palio Core **RCP6505** 1220mm x 179mm (48" x 7")



VETRALLA Palio Clic **CP4506** | Palio Core **RCP6506** 1220mm x 179mm (48" x 7")



ASCIANO Palio Clic **CP4502** | Palio Core **RCP6502** 1220mm x 179mm (48" x 7")



LUCCA Palio Clic **CP4509** | Palio Core **RCP6509** 1220mm x 179mm (48" x 7")



Eteb 1 Refeo 1 License

CT4303 | RCT6303 CRESPINA

HEL

2

йĊ.



MURLO



PIENZA Palio Clic CT4302 | Palio Core RCT6302 Palio Clic CT4303 | Palio Core RCT6303 307mm x 600mm (12" x 23.6")



VOLTERRA Palio Clic CT4301 | Palio Core RCT6301 307mm x 600mm (12" x 23.6")



307mm x 600mm (12" x 23.6")

CETONA Palio Clic CT4304 | Palio Core RCT6304 307mm x 600mm (12" x 23.6")





PALIO CLIC | PALIO CORE Installation guidelines

Please refer to **palioflooring.com** for the full installation instructions.



1. Using a knife and a straight edge measure the first plank to no smaller than the width of the plank.



2. Score the plank once and snap it so you have the desired length.



3. No need for adhesive, click and lock the planks into place.



4. Continue to fit the rest of the floor. Remember to leave a 5mm expansion gap.

PALIO CLIC | PALIO CORE Technical specification

Palio Clic

PALIO CLIC



PALIO CORE

-		STANDARD	PALIO CLIC RESULT	PALIO CORE RESULT
	SIZE	EN ISO 24342	Plank: 1220 mm x 179 mm (48.7" x 7") Tile: 307 mm x 600 mm (12" x 23.6")	Plank: 1220 mm x 179 mm (48" x 7") Tile: 307 mm x 600 mm (12" x 23.6")
_	LOCKING SYSTEM*		2G	2G
	THICKNESS	EN ISO 24346	4.5 mm	6.5 mm
	WEAR LAYER	EN ISO 24340	0.4 mm	0.55 mm
	SURFACE TREATMENT		PU coating	PU coating
	GUARANTEE	Commercial	12 years**	15 years**
_		Domestic	Lifetime guarantee**	Lifetime guarantee**
]	MASS	EN ISO 23997	9050 g/m ²	7480 g/m²
) _	STANDARDS	EN 649 / EN ISO 10582 EN 16511	Pass	Pass:-Multilayer modular floorcovering panels
	CLASSIFICATION	EN 685 / EN ISO 10874- Commercial EN ISO 10874 Commercial EN 685 / EN ISO 10874- Domestic	32: Commercial general	33: Commercial heavy
<u> </u>			23: Domestic heavy	23: Domestic heavy
[-	REACTION TO FIRE	EN 13501-1	Bf[-s]	Bfl-s1
9	STAINING RESISTANCE	EN ISO 26987/EN 423 EN 438-2	Excellent	Pass (grade 5)
a _	LIGHT FASTNESS	EN ISO 105-B02	≥7	Pass ≥6
	ABRASION RESISTANCE	EN 649 EN ISO 10582 EN 13329 Annex E	Group T Type 1	Pass 4000 cycles
	DIMENSIONAL STABILITY	EN 434 / EN ISO 23999 BS EN ISO 23999	Pass	Pass ≤ 0.25%
	SWELLING	ISO 24336		Pass (0.2%)
	ACOUSTIC IMPACT NOISE REDUCTION	EN ISO 717-2 / EN ISO 140-8 EN ISO 10140-1:2016 / EN ISO 10140-3:2010+A1:2015	$\triangle L_W = 4 \text{ dB}$	$\triangle L_W = 19 \text{ dB}$ $\triangle L_{LIN} = 11 \text{ dB}$
	INDENTATION - RESIDUAL	EN 433 / EN ISO 24343-1 ISO 24343-1	Pass ≤0.1 mm	Pass ≤0.1 mm
) —	IMPACT RESISTANCE	EN13329 Annex F		Pass ≥1800 mm
1	CASTOR CHAIR	EN 425/ ISO 4918	Pass	
_	CONTINUOUS USE	ISO 4918/ EN 425		Pass 25,000 cycles
	THERMAL RESISTANCE	ISO 8302	0.0197 m²K/W Suitable for underfloor heating. Max 27°C	0.052 m²K/W Suitable for underfloor heating. Max 27°C
	SLIP RESISTANCE***	BS 7976	Plank: 63 (dry), 38 (wet) Tile: 52 (dry), 30 (wet)	Plank: 63 (dry), 36 (wet)
		DIN 51130	RIO	R10
		DIN 51097	Plank: B Tile: C	DS
_		EN 13893	DS	DS
	LIGHT REFLECTANCE VALUE (LRV)	BS 8493:2008+A1:2010	See separate table	See separate table
j _	VOC EMISSION	ISO 16000	Indoor Air Comfort Gold	Indoor Air Comfort Gold
	ADHESIVE		None required; please install according to our installation	None required; please install according to our installation
- -			instructions.	instructions.
	RECYCLING		Suitable	Suitable

PRODUCT	PRODUCT	
CP4502	RCP6502	11
CP4503	RCP6503	28
CP4504	RCP6504	26
CP4505	RCP6505	23
CP4506	RCP6506	10
CP4507	RCP6507	17
CP4508	RCP6508	41
CP4509	RCP6509	12
CT4301	RCT6301	27
CT4302	RCT6302	51
CT4303	RCT6303	40
CT4304	RCT6304	11

CORE

LRV

* Produced under Licence from Valinge Innovations

** Subject to terms. Please see our website.


***Slip resistance is measured on ex-factory product. Slip resistance in use will be affected by surface contamination, use and by how the product is maintained.






PALIO LOOSELAY

Palio LooseLay comes in 14 different wood and stone designs. With its friction grip backing, it's easy to fit. It creates a strong bond with the subfloor using a calculated combination of weight and friction. And it's easy to repair. If a plank or tile gets damaged, you can quickly replace it without taking the whole floor up.





WOOD AT A GLANCE

1050mm x 250mm (41.3" x 9.85")



SARDINIA


LLP143

VIVARA

LLP151

STONE AT A GLANCE

500mm x 610mm (19.7" x 24")



NISIDA

VULCANO





TAVOLARA LLP144 1050mm x 250mm (41.3" x 9.85")



BUDELLI LLP146 1050mm x 250mm (41.3" x 9.85")



TORCELLO LLP145 1050mm x 250mm (41.3" x 9.85")





SICILIA LLP142 1050mm x 250mm (41.3" x 9.85")

SARDINIA LLP143 1050mm x 250mm (41.3" x 9.85")







PALMARIA LLP149 1050mm x 250mm (41.3" x 9.85")



LAMPIONE LLP147 1050mm x 250mm (41.3" x 9.85")



LEVANZO LLP150 1050mm x 250mm (41.3" x 9.85")





LINOSA LLP148 1050mm x 250mm (41.3" x 9.85")

VIVARA **LLP151** 1050mm x 250mm (41.3" x 9.85")







TINO LLT208 500mm x 610mm (19.7" x 24")



CAPRI **LLT209** 500mm x 610mm (19.7" x 24")



NISIDA LLT210 500mm x 610mm (19.7" x 24")




VULCANO LLT211 500mm x 610mm (19.7" x 24")





PALIO LOOSELAY Installation guidelines

Please refer to **palioflooring.com** for the full installation instructions.



1. Using a knife and a straight edge measure the first plank to no smaller than the width of the plank.



2. Score the plank once and snap it so you have the desired length. You may need to use a knife to fully separate the plank.



3. Using a knife, chamfer the edge to get a symmetrical sloping edge so the plank fits tightly against the wall or another plank.



 Lay the planks loose, the friction grip backing will hold the product to the floor. A tackifier around the edge of the room is recommended.

PALIO LOOSELAY Technical specification

Palio LooseLav

PALIO LOOSELAY

	STANDARD	RESULT
SIZE	EN ISO 24342	Plank: 1050 x 250 mm (41.3"x9.85") Tile: 500 x 610 mm (19.7" x 24")
THICKNESS	EN ISO 24346	4.5 mm
WEAR LAYER	EN ISO 24340	0.55 mm
SURFACE TREATMENT		PU coating
GUARANTEE	Light industrial	15 years*
	Commercial Domestic	15 years* Lifetime guarantee*
BEVELLED EDGE	Domestic	No
MASS	EN ISO 23997	7550 g/m ²
STANDARDS	EN 649/EN ISO 10582	Pass
CLASSIFICATION	EN 685/EN ISO 10874- Light industrial	42: Light industrial general
	EN 685/EN ISO 10874- Commercial	33: Commercial heavy
	EN 685/EN ISO 10874- Domestic	23: Domestic heavy
REACTION TO FIRE	EN 13501-1	B _{fl} -sl
STAINING RESISTANCE	EN ISO 26987/EN 423	Excellent
LIGHT FASTNESS	EN ISO 105-B02	7
ABRASION RESISTANCE	EN 649	Group T
	EN ISO 10582	Type 1
FLEXIBILITY	EN ISO 24344	Pass
DIMENSIONAL STABILITY	EN 434/EN ISO 23999	≤ 0.10%
ACOUSTIC IMPACT NOISE REDUCTION	EN ISO 717-2 / EN ISO 140-8	$ riangle L_W = 13 \text{ dB}$
INDENTATION - RESIDUAL	EN 433/EN ISO 24343-1	Pass ≤ 0.1mm
CASTOR CHAIR CONTINUOUS USE	EN 425/ISO 4918	Pass
THERMAL RESISTANCE	ISO 8302	0.0245 m²K/W Suitable for underfloor heating. Max 27°C
SLIP RESISTANCE**	BS 7976	Plank: Dry: 61 Wet: 33 Tile: Dry: 66 Wet: 29
	DIN 51130	RIO
	DIN 51097 EN 13893	Plank: B Tile: A DS
LIGHT REFLECTANCE VALUE (LRV)	B\$ 8493:2008+A1:2010	See separate table
VOC EMISSION	ISO 16000	Indoor Air Comfort Gold
ADHESIVE	None required;please install accordin	ng to our installation instructions.
RECYCLING		Suitable

6 0 4 7
4
7
7
8
1
6
5
6
4
3

*Subject to terms. Please see our website.

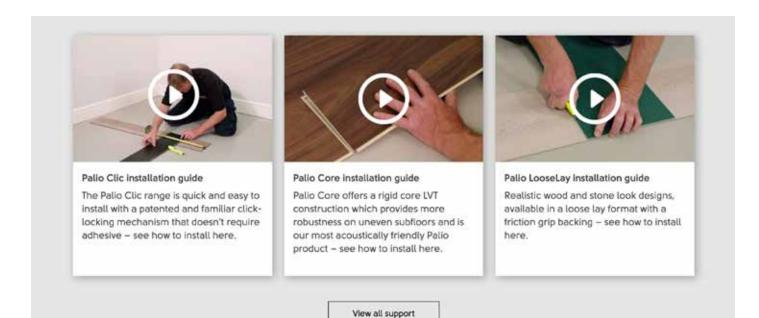
**Slip resistance is measured on ex-factory product. Slip resistance in use will be affected by surface contamination, use and how the product is maintained.



FIND US ONLINE palioflooring.com

The website offers a wealth of inspiration, including our installation videos which take you through a step by step guide to fitting all three of the Palio ranges with Roger Bisby from Skill Builder.

You can also view these on the Palio by Karndean YouTube channel.



FIND A STOCKIST

Simply log onto **palioflooring.com** where you can select a local stockist that has our Palio ranges in stock for you to pick up a sample or buy the product.

You can also contact our Trade team for more details about Palio by Karndean on **01386 820110** or for any technical questions you may have, contact our technical experts on **01386 820102**.



We provide a sample service so you can see and handle the planks and tiles that you are interested in.

To use our fast and convenient sample service call **01386 820110** or visit **palioflooring.com** to order a chip size sample.























CONTACT US...

Crab Apple Way Evesham Worcestershire WR11 1GP 01386 820110 info@palioflooring.com

palioflooring.com



PALBYKRNBRO1 | KD4103UK 07/18